Assessing the Impact of 802.11 Vulnerabilities using Wicability

Pieter Robyns, Bram Bonné, Peter Quax, Wim Lamotte* UHasselt – EDM – iMinds

Motivation

- When a novel vulnerability is discovered by researchers, its impact must be determined
- How many devices? Which vendors? Which protocols?
- Buying sales reports or market surveys (Gartner, Forrester, etc.) is expensive
- Wardriving is time consuming, localized, and repeats work that has been done before
- Wicability offers these insights free of charge

Capability aggregation

Acquisition

- Supported protocols, transmission rates, crypto suites, etc. are announced through 802.11 Information Elements
- MAC address OUIs indicate the vendor of the device

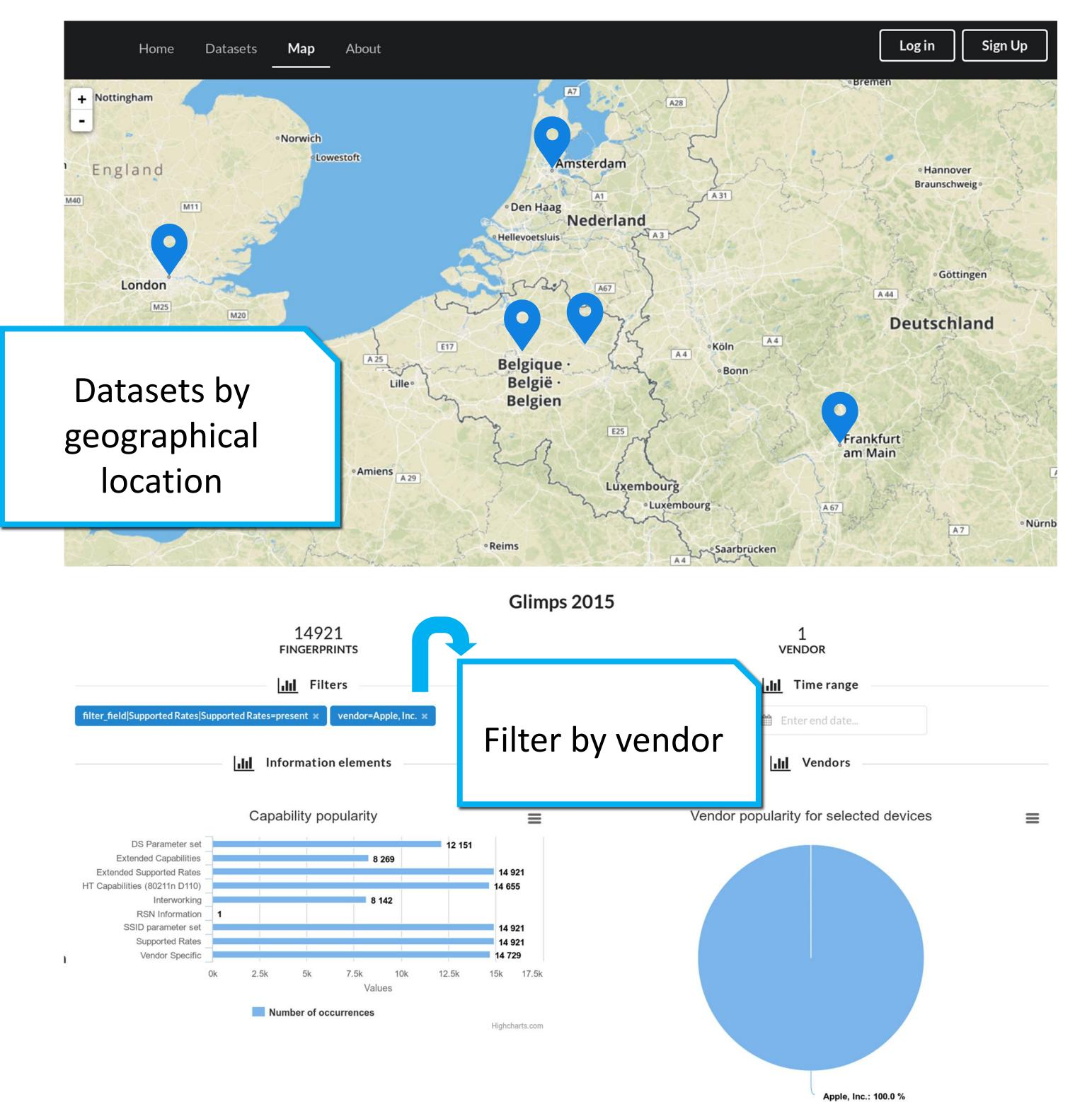
Matching and presentation

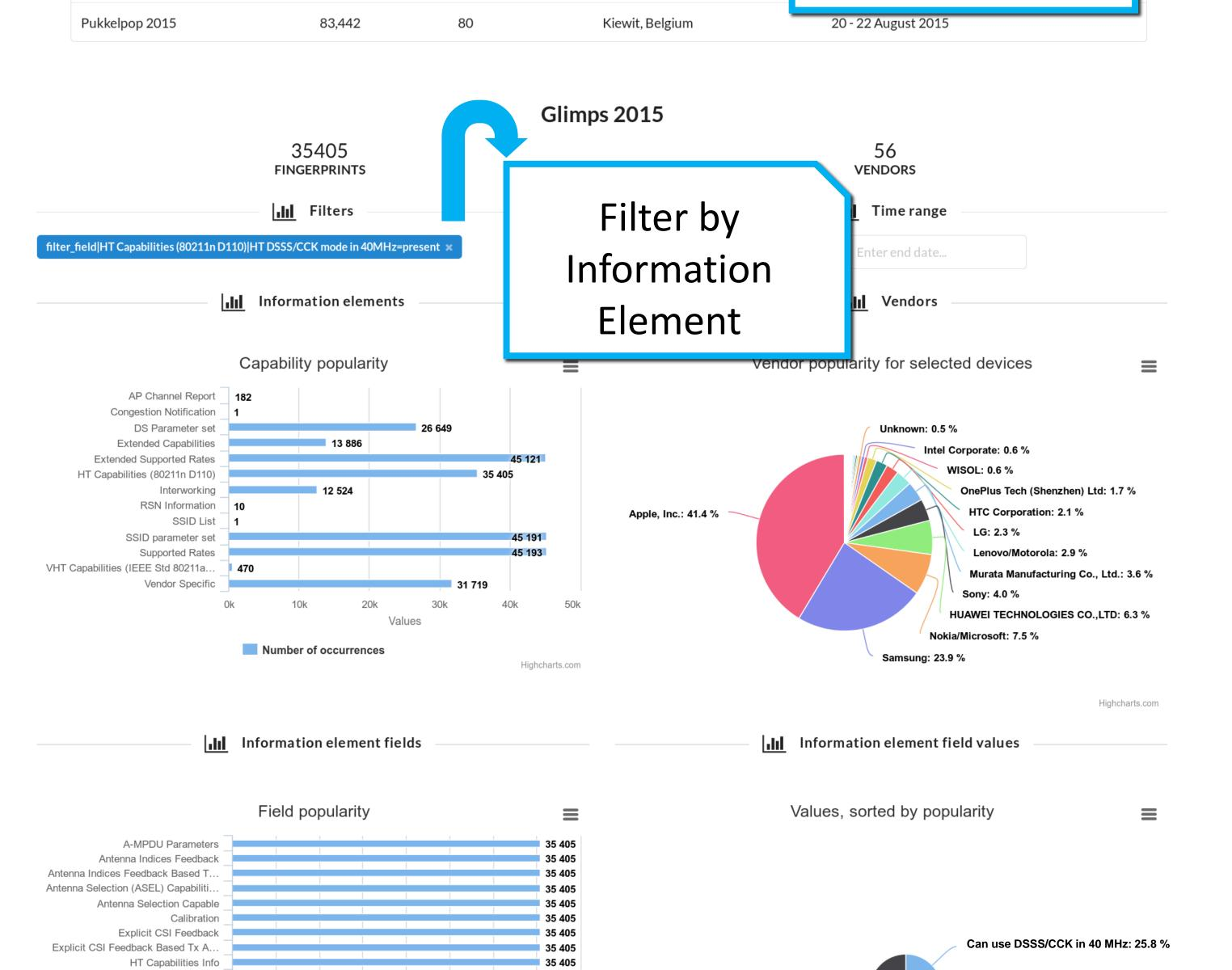
- Group IEs per MAC address, dataset, location, and time
- Analyze anonymized results and present via public web interface



Wicability platform: http://www.wicability.net/

Home Datasets	Map About			Log in Sign Up
Datasets				
Select a dataset from the table below.				
Name	Devices	Vendors	Location	List of datasets
Glimps 2015	45,231	56	Ghent, Belgium	



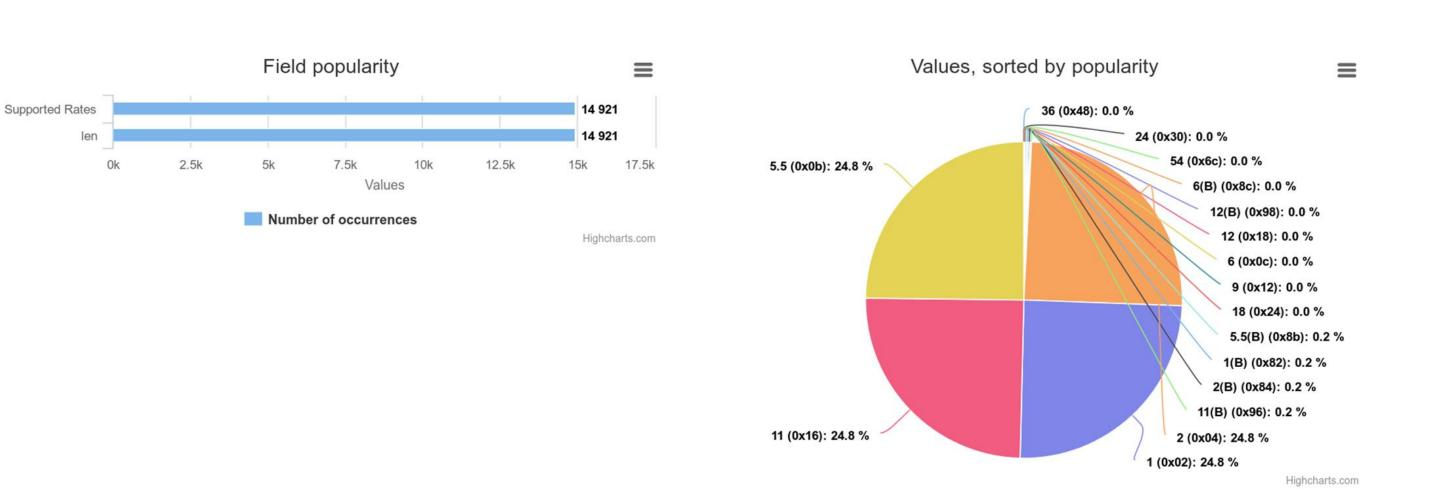




Contributing data

- Contributions welcomed from external researchers
- Via web interface through submission of anonymized pcap files
- Similar to submission process of CRAWDAD [1]

References



Icons designed by "Freepik", "Madebyoliver" and distributed by Flaticon [2]. We thank The Safe Group for helping with the data collection at Glimps 2015.

cability

*Contact: {name}.{surname}@uhasselt.be Wetenschapspark 2 3590 Diepenbeek BELGIUM http://www.wicability.net/

J. Yeo, D. Kotz, and T. Henderson. CRAWDAD: a community resource for archiving wireless data at Dartmouth. ACM SIGCOMM Computer Communication Review, 36(2):21-22, 2006.

[2] Flaticon, Free vector icons, http://www.flaticon.com/.



Information element fields

Information element field values